

Market Review for August 2021

2nd Sep 2021

TOPIX ended up on the previous month-end. Solid Japanese corporate quarterly earnings results suggested Japan is on track to a recovery from the impact of the pandemic and this pushed the market higher. Although the market temporarily declined on the declaration of the fourth state of emergency following a spike in the number of COVID-19 cases, the news of the US bipartisan infrastructure bill passing in the Senate underpinned the market.

Table 1. Market Performance

2021	As of the end of Aug	Aug	Year to Date
TOPIX	1,960.70	3.14%*	8.65%*
Nikkei 225	28,089.54	2.95%	2.35%
USD/JPY**	109.86	109.75 (31 Jul)	103.25 (end of 2020)

^{*}MTD: 3.17%, YTD: 9.90% in total return index, **Reuters London 4pm

Jul-21

Figure 1. TOPIX and USD/JPY 2,100 125 TOPIX USD/JPY (RHS) 2,000 120 1,900 1,800 110 1,700 105 1,600 100 1,500 95

Figure 2. Global Equity Market Monthly Performance

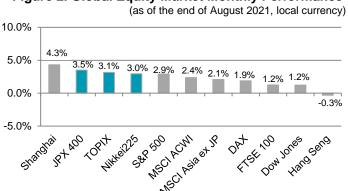


Table 2. Top 5 performing sectors in August 2021

May-21

Mar-21

Jan-21

Sector	Return
Marine Transportation	49.75%
Iron & Steel	15.05%
Precision Instruments	10.54%
Services	7.97%
Pharmaceutical	6.79%

Table 3. Bottom 5 performing sectors in August 2021

Sector	Return
Oil & Coal Products	-4.77%
Pulp & Paper	-3.17%
Nonferrous Metals	-1.47%
Transportation Equipment	-1.12%
Other Products	-0.89%

Table 4. Top 5 performing stocks* in August 2021

Name	Return
Nippon Yusen KK (9101 JP)	50.85%
Mitsui OSK Lines (9104 JP)	50.44%
Kawasaki Kisen Kaisha (9107 JP)	48.12%
JEF Holdings (5411 JP)	34.62%
Z Holdings (4689 JP)	31.20%

Table 5. Bottom 5 performing stocks* in August 2021

Sector	Return
Kose (4922 JP)	-22.90%
PeptiDream (4587 JP)	-13.87%
Sharp (6753 JP)	-13.10%
Yamato Holdings (9064 JP)	-11.11%
Mazda Motor (7261 JP)	-10.91%

^{*}Stocks with a market cap of over JPY 500 billion



20%

10%

0%

-10%

-20%

Jan-21

Figure 3. Value-Growth Spread

(End of December 2020 = 0) Value

Jul-21

-2.96% MTD

Figure 4. Large-Small Cap Spread



The spread between Russell Nomura Value Index and the Growth Index (Positive figure means value dominant)

May-21

Mar-21

The spread between Russell Nomura Large Cap Index and the Small Cap Index (Positive figure means Large Cap dominant)

Figure 5. MSCI Japan Factor Indexes Spread against MSCI Japan

Growth

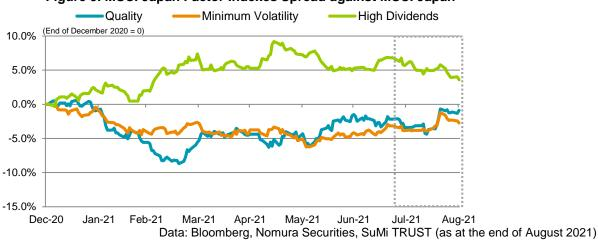
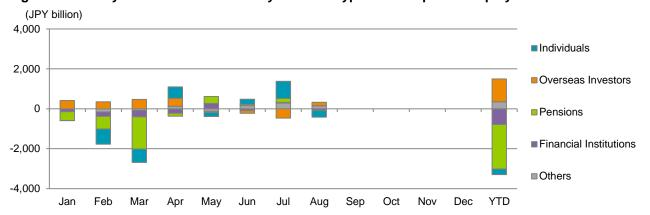


Figure 6. Monthly Investment Activities by Investor Type in the Japanese Equity Market



Data: Bloomberg, SuMi TRUST (as of 20th August 2021)

Disclaimer

Disclaimer

This marketing communication is issued by Sumitomo Mitsui Trust International Limited ("SMTI"). SMTI is authorised and regulated by the United Kingdom's Financial Conduct Authority (the "FCA"), whose address is Financial Conduct Authority, 12 Endeavour Square, London, E20 1JN, United Kingdom. This marketing communication has been made available to you only because SMTI has classified you as a professional client in accordance with the FCA's rules. If you have received this marketing communication from a source other than SMTI, you should contact SMTI before using it or relying on it. You must not sent his marketing communication to any other person without first having received written approval from SMTI. The information contained in this marketing communication (the "Material") is being made available for information purposes only and is designed to provide information to the investment services which SMTI transported to clients. Nothing in the Material amounts for exhall the construction of the rest value of for the SMTI to provide any which SMTI may offer to clients. Nothing in the Material amounts to or should be construed as an actual offer by SMTI to provide any investment services to any person. If SMTI agrees to provide any investment services to any person, those services will be the subject of a separate written agreement between SMTI and that person. Furthermore, the Material has not been prepared with any or a separate written agreement between SMTI and that person. Furthermore, the Material has not oeen prepared with any consideration of the individual circumstances of any person to whom it is communicated. Accordingly, it is not intended to, and does not, constitute a personnel recommendation in relation to the purchase or sale of, or exercise of any rights in relation to, any financial instruments or advice in relation to any investment policy or strategy to be followed. The Material also does not contain the results of any investment research carried out by SMTI and is not intended to amount to a financial promotion of any particular financial instrument which may be referred to in it. While SMTI uses all reasonable endeavours to ensure the Material is accurate, it has not been prepared with a view to any person relying on it. Accordingly, SMTI accepts no responsibility for any loss caused to any recipient of this document as a result of any error, inaccuracy or incomplete this communication. ess in the Material, nor for any error in the transmission or receipt of

All enquiries regarding this report should be made to:

Akimichi Oi

Head of Investment Management Department

Sumitomo Mitsui Trust International Limited 155 Bishopsgate, London EC2M 3XU, UK Direct: +44 20 7562 8412

imd@smtil.com



Disclaimer - UK

This marketing communication is issued by Sumitomo Mitsui Trust International Limited ("SMTI"). SMTI is authorised and regulated by the United Kingdom's Financial Conduct Authority (the "FCA"), whose address is 12 Endeavour Square, London, E20 1JN, United Kingdom.

This marketing communication has been made available to you only because SMTI has classified you as a professional client in accordance with the FCA's rules. If you have received this marketing communication from a source other than SMTI, you should contact SMTI before using it or relying on it. You must not send this marketing communication to any other person without first having received written approval from SMTI.

The information contained in this marketing communication (the "Material") is being made available for information purposes only and is designed to provide information on the investment services which SMTI may offer to clients.

Nothing in the Material amounts to or should be construed as an actual offer by

SMTI to provide any investment services to any person. If SMTI agrees to provide any investment services to any person, those services will be the subject of a separate written agreement between SMTI and that person. Furthermore,

the Material has not been prepared with any consideration of the individual circumstances of any person to whom it is communicated.

Accordingly, it is not intended to, and does not, constitute a personnel recommendation in relation to the purchase or sale of, or exercise of any rights in relation to, any financial instruments or advice in relation to any investment policy or strategy to be followed. The Material also does not contain the results of any investment research carried out by SMTI and is not intended to amount to a financial promotion of any particular financial instrument which may be referred to in it.

While SMTI uses all reasonable endeavours to ensure the Material is accurate, it has not been prepared with a view to any person relying on it. Accordingly, SMTI accepts no responsibility for any loss caused to any recipient of this document as a result of any error, inaccuracy or incompleteness in the Material, nor for any error in the transmission or receipt of this communication.

Any enquiries regarding the products should be made to:

Hirofumi Hayashi

Head of Investment Management Department

Sumitomo Mitsui Trust International Limited

155 Bishopsgate, London EC2M 3XU, United Kingdom

Direct: +44 (0)20 7562 8405

Email: imd@smtil.com

Sumitomo Mitsui Trust International Limited is authorised and regulated by the

Financial Conduct Authority

© Sumitomo Mitsui Trust International Limited 2025