

# Market Review for June 2021

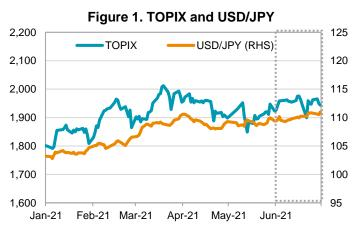
2<sup>nd</sup> July 2021

TOPIX ended up on the previous month-end. The Japanese equity market was driven by the US equity market throughout the month. At the beginning of the month, the market rose on the good progress of the vaccination program in Japan. The market plunged after an earlier than expected tapering was hinted at by the Federal Open Market Committee (FOMC) followed by a sharp fall in the US equity market. However, the market gradually offset the fall as US interest rate stopped rising towards the month-end.

**Table 1. Market Performance** 

2021	As of the end of June	June	Year to Date
ΤΟΡΙΧ	1,943.57	1.07%*	7.70%*
Nikkei 225	28,791.53	-0.24%	4.91%
USD/JPY**	110.99	109.04 (31 May)	103.25 (end of 2020)

\*MTD: 1.19%, YTD: 8.90% in total return index, \*\*Reuters London 4pm

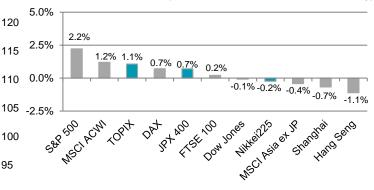


## Table 2. Top 5 performing sectors in June 2021

Sector	Return
Marine Transportation	23.97%
Mining	8.22%
Rubber Products	5.51%
Pharmaceutical	5.04%
Transportation Equipments	4.43%

# Figure 2. Global Equity Market Monthly Performance

(as of the end of June 2021, local currency)



## Table 3. Bottom 5 performing sectors in June 2021

Sector	Return
Iron & Steel	-6.33%
Securities & Commodity Futures	-5.16%
Nonferrous Metals	-4.94%
Insurance	-4.57%
Banks	-3.65%

## Table 4. Top 5 performing stocks\* in June 2021

Name	Return
Rakus (3923 JP)	49.80%
Eisai (4523 JP)	48.48%
Kobe Bussan (3038 JP)	26.63%
Nippon Yusen (9101JP)	24.70%
Mitsui OSK Lines (9104 JP)	21.50%

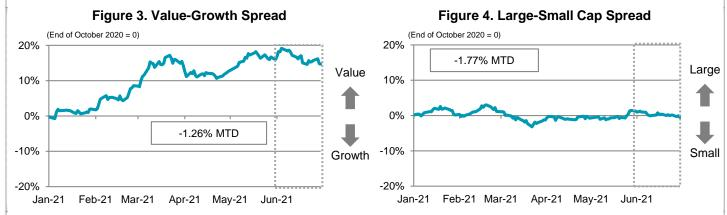
Table 5. Bottom 5 performing stocks\* in June 2021

Sector	Return
Nabtesco (6268 JP)	-16.33%
Oracle Japan (4716 JP)	-14.74%
Komatsu (6301 JP)	-13.82%
Sumitomo Metal Mining (5713 JP)	-11.88%
JFE Holdings (5411 JP)	-10.77%

\*Stocks with a market cap of over JPY 500 billion

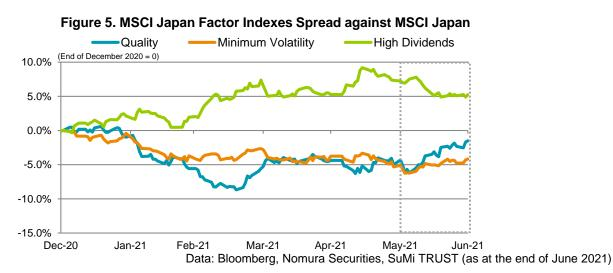




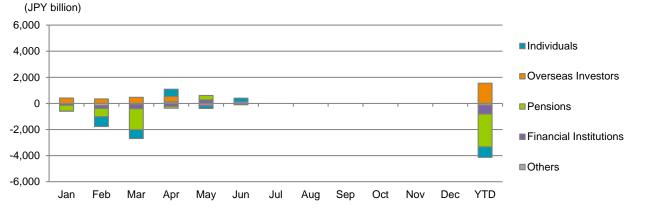


The spread between Russell Nomura Value Index and the Growth Index (Positive figure means value dominant)

The spread between Russell Nomura Large Cap Index and the Small Cap Index (Positive figure means Large Cap dominant)



# Figure 6. Monthly Investment Activities by Investor Type in the Japanese Equity Market



Data: Bloomberg, SuMi TRUST (as of 25th June 2021)

All enquiries regarding this report should be made to:

#### Disclaimer

This marketing communication is issued by Sumitomo Mitsui Trust International Limited ("SMTI"). SMTI is authorised and regulated by the United Kingdom's Financial Conduct Authority (the "FCA"), whose address is Financial Conduct Authority, 12 Endeavour Square, London, E20 1JN, United Kingdom. This marketing communication has been made available to you only because SMTI has classified you as a professional client in accordance with the FCA's rules. If you have received this marketing communication from a source other than SMTI, you should contact SMTI before using it or relying on it. You must not send this marketing communication from a source other than SMTI, you should contact SMTI before using it or relying on it. You must not send this marketing communication to any other "Material") is being made available for information purposes only and is designed to provide information on the investment services which SMTI may offer to clients. Nothing in the Material amounts to or should be construed as an actual offer by SMTI to provide any investment services to any person. If SMTI agrees to provide any investment services to any person, those services will be the subject of a separate written agreement between SMTI and that person. Furthermore, the Material has not been prepared with any consideration of the individual circumstances of any person to whom it is communicated. Accordingly, it is not intended to, and des not, constitute a personnel recommendation in relation to the purchase or sale of, or exercise of any rights in relation to, any financial instruments or advice in relation to any investment policy or strategy to be followed. The Material also does not contain the results of any investment research carried out by SMTI uses all reasonable endeavours to ensure the Material is accurate, it has not been prepared with a view to any person relying on it. Accordingly, SMTI accepts no responsibility for any loss caused to any receipent of this document as a result of any error, inaccuracy or in

. . . . .

#### Akimichi Oi

Head of Investment Management Department Sumitomo Mitsui Trust International Limited 155 Bishopsgate, London EC2M 3XU, UK Direct: +44 20 7562 8412 imd@smtil.com



# Disclaimer – UK

This marketing communication is issued by Sumitomo Mitsui Trust International Limited ("SMTI"). SMTI is authorised and regulated by the United Kingdom's Financial Conduct Authority (the "FCA"), whose address is 12 Endeavour Square, London, E20 1JN, United Kingdom.

This marketing communication has been made available to you only because SMTI has classified you as a professional client in accordance with the FCA's rules. If you have received this marketing communication from a source other than SMTI, you should contact SMTI before using it or relying on it. You must not send this marketing communication to any other person without first having received written approval from SMTI.

The information contained in this marketing communication (the "Material") is being made available for information purposes only and is designed to provide information on the investment services which SMTI may offer to clients.

Nothing in the Material amounts to or should be construed as an actual offer by

SMTI to provide any investment services to any person. If SMTI agrees to provide any investment services to any person, those services will be the subject of a separate written agreement between SMTI and that person. Furthermore,

the Material has not been prepared with any consideration of the individual circumstances of any person to whom it is communicated.

Accordingly, it is not intended to, and does not, constitute a personnel recommendation in relation to the purchase or sale of, or exercise of any rights in relation to, any financial instruments or advice in relation to any investment policy or strategy to be followed. The Material also does not contain the results of any investment research carried out by SMTI and is not intended to amount to a financial promotion of any particular financial instrument which may be referred to in it.

While SMTI uses all reasonable endeavours to ensure the Material is accurate, it has not been prepared with a view to any person relying on it. Accordingly, SMTI accepts no responsibility for any loss caused to any recipient of this document as a result of any error, inaccuracy or incompleteness in the Material, nor for any error in the transmission or receipt of this communication.

Any enquiries regarding the products should be made to:

Hirofumi Hayashi

Head of Investment Management Department

Sumitomo Mitsui Trust International Limited

155 Bishopsgate, London EC2M 3XU, United Kingdom

Direct: +44 (0)20 7562 8405

Email: imd@smtil.com

Sumitomo Mitsui Trust International Limited is authorised and regulated by the

Financial Conduct Authority

© Sumitomo Mitsui Trust International Limited 2025